



The Qcut 600 BOT is a fully automatic cutting robot with max. 5 axes for the use of cut-off wheels with a size of up to 610 mm / 24".

With its 5 axes and generous machine table (Ø 600 mm), the Qcut 600 BOT opens up new possibilities in application. The automatic travel and cross-cutting unit reaches speeds of up to 80 mm/sec in high-speed travel thanks to its highly dynamic drives.

INTUITIVE AND EASY OPERATION



The teach-in function enables user-friendly programming of the of the cutting positions by approaching the

individual positions. The multi-position process MPP allows the simultaneous positioning and automatic start-up of different components on the clamping table. This eliminates the need for time-consuming reclamping of the components.

REMOTE MAINTENANCE

Direct fault diagnosis and online support from QATM can be provided via a VPN connection using an existing broadband internet connection.

The rotary table (B-axis) has a swiveling range of 360° and can be modularly extended with an additional rotary axis (C-axis). The rotary axes enable cutting without additional reclamping. The cut-off wheel guard is guided in parallel during cross-cutting to increase the cutting capacity of the cut-off wheel. Circulation cooling and automatic central lubrication are integrated in the machine body of the robust steel construction.



AUTOMATIC CUT-OFF WHEEL MEASUREMENT

The dynamic cut-off wheel measurement leads to reproducible cutting results with consistent quality. By automatically monitoring the current cut-off wheel diameter, the cutting parameters are adjusted after each cut so that the cutting speed and cutting depth remain constant.



CUTTING OPTIMISATION

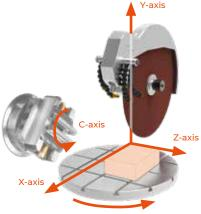
In order to optimise the cutting quality, the machine automatically detects local material singularities, such as hardened areas, and regulates the feed rate depending on the cutting force. When starting a new cut, the component is automatically detected and approached at reduced speed (soft start-up control). CUTTING

1.57



1.58

COORDINATE AXES



B-axis

BASIC MODULE

Qcut 600 BOT (4-AXES AND 5-AXES)

- I automatic horizontal movement (X-axis) and vertical movement (Y-Axis) up to 80 mm/sec through highly dynamic axis drives in rapid run.
 I automatic cross feed (Z-axis)
- I automatic horizontal turntable (B-axis)
- I manual control of the axes possible via joystick
- I user-friendly and visual menu navigation for easy compilation of compact program sequences with position steps and cutting modes (travel-, cut-off-, diagonal-, step- and segment cut)
 I cut-offs in a wide range of positions automatically and without
 - cut-offs in a wide range of positions automatically and without reclamping
- intuitive programming of the cutting positions by positioning the cutoff wheel directly on the component
- I automatic touch detection
- I Multi-Position Process MPP allows positioning of different components on the table simultanesously and adding into an automatic cutting process
- I any number of cutting positions can be approached in the programme e.g. for serial cuts or different approach positions
- I cutting force-related feeder regulation and soft-approach control
- I determination of cut-off wheel diameter after each cutting process and automatic control of cutting speed and cutting depth
- I variable speed
- I variable pulse-cut feed
- I touch-screen display with QATM-software control
- I an unlimited number of password-secured program sequences can be stored and updated
- I file exchange and backup via USB
- I remote service/support is available via controller (requires ISDN connection with router on site)
- I machine table Ø 600 mm made of stainless steel with longitudinal and cross T-slots
- I increased cutting capacity of the disc due to parallel guiding of the cutting disc protection
- I incl. wear ring to protect the cutting disc holder and optimal chamber illumination
- I housing in robust, powdercoated steel construction
- sliding and side door with safety lock during wheel movement
- I sliding door with large window made of scratchproof safety glass
- I cutting discs can be changed through the side door
- I water-cooled, energy efficient 15 kW-main motor integrated into the swivel arm
- automatic central lubrication (6 bar compressed air required) easy-nut for quick and easy clamping and releasing of the cutt-off wheel

Qcut 600 BOT (5-AXES) – EXTRA FEATURES

- automatic horizontal rotation axis (C-axis)
- I rotary axis removable (placed on machine table \emptyset 600 mm)
- I rotary axis can be individually equipped (e.g. with a 3-jaw chuck or customer-specific clamping systems)

Qcut 600 BOT (4-AXES)

Machine with X/Y/Z/B-axis		
360°	Swivel B-axis	
	Swivel C-axis	

400 V/50 Hz (3Ph/N/PE) Order No.: M1831001

480 V/60 Hz (3Ph/PE) Order No.: M1831002 Qcut 600 BOT (5-AXES)

Machine with X/Y/Z/B/C-axis Swivel range 200° B-axis

el range 360°

400 V/50 Hz (3Ph/N/PE)

Order No.: M1831003

480 V/60 Hz (3Ph/PE)

Order No.: M1831004



EQUIPMENT			
WHEEL GUARD		1	
Equipment 1		Equipment 2	
Cut-off wheel	Ø 508 mm /20"	Cut-off wheel	Ø 610 mm /24"
Order No. A1831001		Order No.: A1831010	
	ER SYSTEMS		
Equipment 1		Equipment 2	
Recirculation cooling	unit	Belt filter system 285	
	 I integrated, mobile I multi chamber filtration I exchangeable filter fleece, filter performance up to 90% 		l incl. filter roll
	(see consumables)		
Tank	~ 170 ltr.	Tank	285 ltr.
		Filter capacity	100 ltr./min (referring emulsion)
Pump	~ 100 ltr./min	Pump	100 ltr./min
		Filter area	0.85 m ²
		Filter fleece width	710 mm
WxHxD	810 x 528 x 1113 mm	WxHxD	929 x 790 x 1745 mm
		Weight	~ 120 kg
400 V/50 Hz (3Ph/PE)		400 V/50 Hz (3Ph/PE)	
Order No.: A1831005		Order No.: A6501000	
480 V/60 Hz (3Ph/PE)		480 V/60 Hz (3Ph/PE)	
Order No.: A1831006		Order No.: A6501002	
		Connection set 285	
		I for belt filter system	s please order connection set
		Order No.: Z6501007	

OPTION

CENTRIFUGAL SEPARATOR



- I to remove coolant mist I increases quality of illumination
- I exhauster power 425 or 500 m³/h, depends on power supply

400 V/50 Hz (3Ph/PE) Order No.: A1831007 480 V/60 Hz (3Ph/PE) Order No.: A1831009

ACCESSORIES BASIC SET QCUT 600 BOT Order No.: Z1831000

LASER ALIGNMENT AID



I laser line to visualize the cutting line
 I laser class 1

Order No.: A1832004

1.59





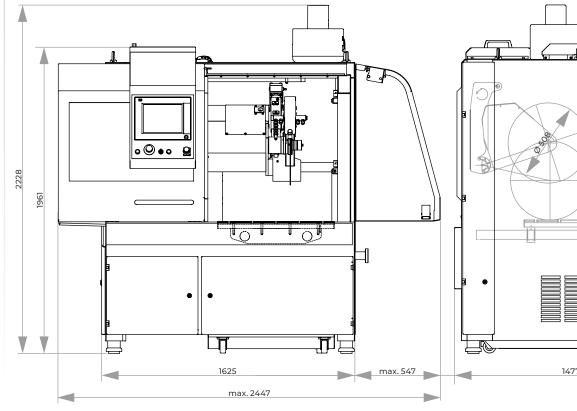
Cla

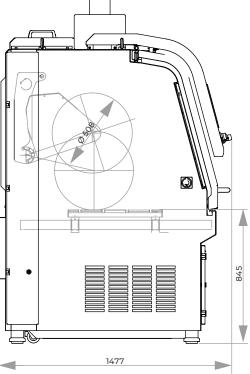
		(pa C-a (op B-a
Clamping example		Pre
		Tab
		T-s
		Мо
		Cor Var
•		vai
	Ø 508 (610)	Po
T.		Wx
		We
194 [244]		use * Ø
		** ¢
		We with of t
└─╽╻╸╻╏╸╴╺╸║	Travel X-axis 550	bas on

SPECIFICATIONS		
Cut-off wheel		Ø 508 mm/20" Ø 610 mm/24"
Max. way of cutting wheel into sample		Ø 195 mm* Ø 244 mm**
Arbour size		Ø 32 / 40 mm
X-axis automatic (horizontal movement)		550 mm
Y-axis automatic (vertical cut)		360 mm
Z-axis automatic (parallel cut)		550 mm
C-axis automatic (option)		360°
B-axis automatic		360°/200°
Precision		± 0.1 mm / ± 0.1°
Table		Ø 600 mm
T-slot		12 mm
Motor cut-off wheel		15 kW, S1-mode
Connected load		30 kVA
Variable speed		1000-2400 rpm* 1000-2000 rpm**
Power supply	1 2	400 V 50 Hz (3/N/PE) 480 V 60 Hz (3/PE)
WxHxD		~ 1640 x 2200 x 1480 mm
Weight		~ 1600 kg (depends on equipment)
use with cut-off wheel * Ø 508 mm or ** Ø 610 mm		

Ø 610 mm e offer a free consultation and execution of feasibility studies

ith your applications in CAD. Please send us STP model data the workpieces to be cut, with details of the desired cutting ositions. We simulate and check the feasibility for you on the asis of up to 5 workpieces and give further recommendations on possible clamping tools.





QCUT 600 BOT CUTTING ROBOT CUTTING -

1.60

qatm.com